TSS User Guides

TSS Portal user interface updates guide

Published: May 2025







Contents

1	Movements navigation in the TSS Portal	2
2	Where can I start or find movements related to declarations and Internal Market Movement Information (IMMI)?	2
3	How do I know that I am on the right page?	6
4	How do I know the type of form I am looking at?	7
5	Relevant features you need to be aware of when navigating the TSS Portal	8
6	I need to know more	9
7	Changes to guidance and policy	.10





If there are any words or acronyms in this document that are unfamiliar, refer to the Jargon Buster or use the search tool on the Northern Ireland Customs & Trade Academy (NICTA) website to find a definition. 1

Throughout this document there will be words highlighted in a bold, blue colour. This indicates a TSS Portal field name that will support you in completing the actions required.

1 Movements navigation in the TSS Portal

The TSS Portal has been updated in preparation for the introduction of Windsor Framework features.

The following guidance will provide visualisation of the main features available to TSS users when navigating through movements in the TSS Portal.

2 Where can I start or find movements related to declarations and Internal Market Movement Information (IMMI)?

The TSS portal now uses 'Goods Movement' terminology where previously it may have used 'Declaration'. After logging into the TSS account, locate the Goods Movements tab. Click on one of the options under this tab based on your need.

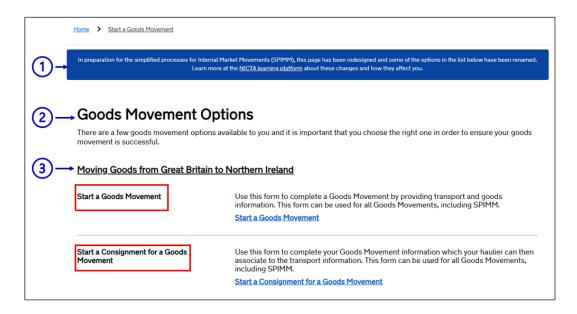


The Start a Goods Movement option will take you to the Goods Movement Options page, which lists all the forms available to declare or inform HMRC about the movement of your goods in the journeys supported by TSS and to obtain reports.

www.tradersupportservice.co.uk

¹ Terms used in this guide refer to the terminology used on the TSS Portal. These may not match the most recent terms used on GOV.UK, in HMRC's Customs Declaration Service or the Northern Ireland Online Tariff on GOV.UK.



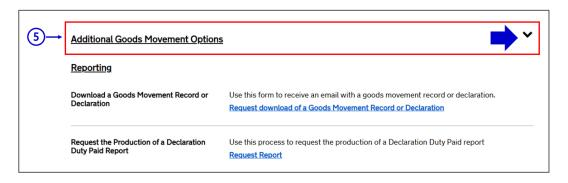


- 1 The blue banner, at the top of the page, advises that the page has been redesigned, and some options have been renamed.
- The heading Goods Movement Options was formerly known as 'Declaration Options'
- The new subheading Moving Goods from Great Britain to Northern Ireland comprises two options:
 - Start a Goods Movement, which was previously labelled 'Entry Summary Declaration (by movement)'. You should use this option to start an Entry Summary Declaration movement, which allows you to either create an Internal Market Movement Information (IMMI) as part of an Entry Summary Declaration movement, a triggered Simplified Frontier Declaration for goods under Entry In Declarants Records (EIDR) or an Entry Summary Declaration only.
 - > Start a Consignment for a Goods Movement, which was previously labelled 'Entry Summary Declaration (by consignment)'. You should use this option to start an Entry Summary Declaration consignment.
- 4 Moving Goods from Northern Ireland to Great Britain is a new subheading which encloses a further subheading for Goods Movement from NI to GB (already existing)



(5) There is a **new** subheading, **Additional Goods Movement Options**. You can access other options for goods movements by clicking the **chevron** to the **right** of this subheading, which displays further choices.





The list of choices displayed after clicking the chevron includes:

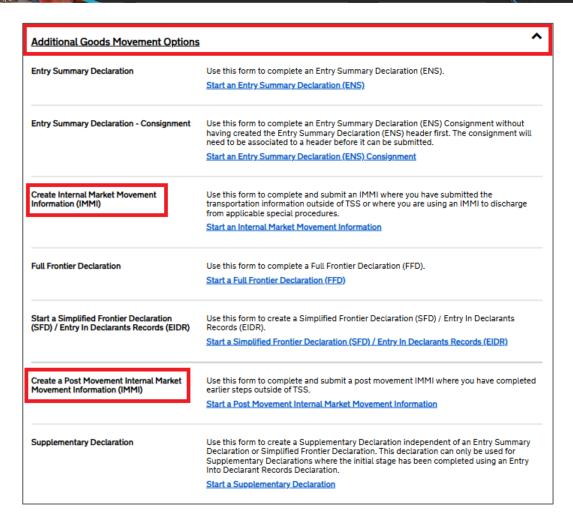
• Existing options

- > Entry Summary Declaration
- > Entry Summary Declaration Consignment
- > Full Frontier Declaration
- Start a Simplified Frontier Declaration (SFD) / Entry In Declarants Records (EIDR)
- > Supplementary Declaration

New options associated with the simplified processes for Internal Market Movements such as


- > Create Internal Market Movement Information (IMMI)
- > Create a Post Movement Internal Market Movement Information (IMMI)





 The View a Goods Movement option will take you to the View Goods Movement page, which lists all declarations or Internal Market Movement Information (IMMI) created in the TSS system under their current status.





The Search a Goods Movement option will direct you to the Search Good Movements
page which helps you find a specific reference to a declaration or Internal Market
Movement Information (IMMI) created in the TSS system.



The <u>How to use the TSS portal</u> guide on NICTA provides further details on each option.

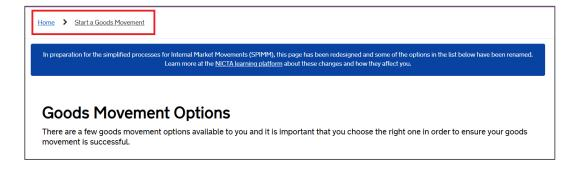
3 How do I know that I am on the right page?

Each of the above options will indicate, at the top of the page, the respective navigation route when accessing the option.

Start a Goods Movement navigation route



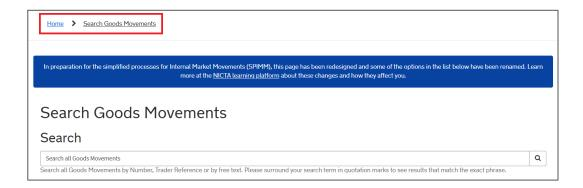




View a Goods Movement navigation route



Search a Goods Movement navigation route



4 How do I know the type of form I am looking at?

When looking at a specific declaration or Internal Market Movement Information (IMMI), the navigation route at the top at the top of a page will indicate the reference associated with the type of form.

Entry Summary Declaration (by movement)





Entry Summary Declaration (by consignment)



• Internal Market Movement Information (by consignment)



SFD Declaration (by movement)



SFD Declarations (by consignment)



Supplementary Declarations (by consignment)



• Post Movement Internal Market Movement Information (by consignment)



Full Frontier Declarations (by consignment)



5 Relevant features you need to be aware of when navigating the TSS Portal





In line with Windsor Framework preparations, new terminology and functionality have been incorporated into the TSS portal. Traders can start or find goods movements associated with the following forms:

- **Entry Summary Declarations**
- **Simplify Frontier Declarations**
- Supplementary Declarations
- Full Frontier Declarations
- Internal Market Movement Information (IMMI)

Note:

'Goods Movements' is a new term introduced in the TSS portal that covers both: 'Declarations' and 'Internal Market Movement Information (IMMI)'.

The term 'Declarations' comprises the following forms in TSS:

- **Entry Summary Declarations**
- **Simplified Frontier Declarations**
- **Supplementary Declarations**
- **Full Frontier Declarations**

6 I need to know more

There are additional guides available on NICTA to support you with trade into and out of Northern Ireland:

- How to use the TSS Portal
- ENS Step-by-step guide: Standard Process and Consignment First Process
- Standalone Simplified Frontier Declaration: Step-by-step guide
- Supplementary Declarations: Step-by-step guide
- Full Frontier Declaration: Step-by-step guide
- Simplified processes for Internal Market Movements Introduction Guide

You can also consult the TSS Contact Centre for support on 0800 060 8888.





7 Changes to guidance and policy

Last updated May 2025

May 2025: Removal of Windsor Framework disclaimer.

March 2025: Published.